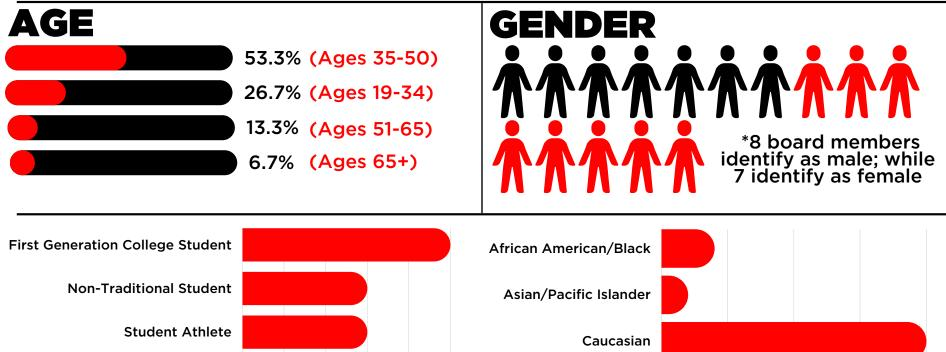


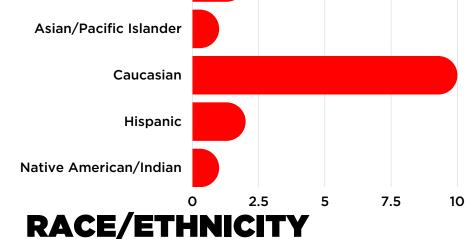
2022-23 Board Demographics

of board members completed this survey (15 of 15). 11 of 15

board members have served on 1-5 boards prior to serving on the AA board



Student Athlete Student Leadership Greek



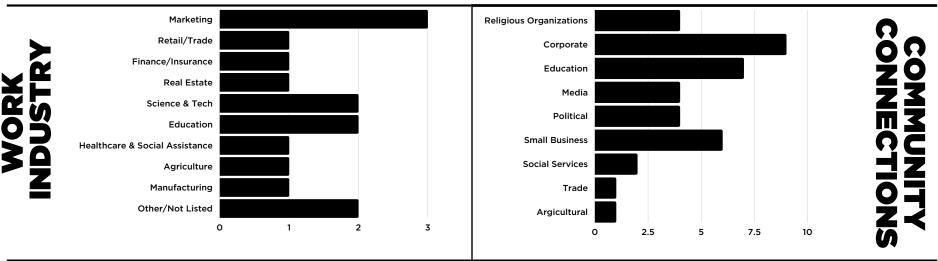
STUDENT ATTRIBUTES

0

2

3

4



5



★Represents locations of each member in their state.



of board members

have their Master's

Degrees (10 of 15).








1970's	1
1980's	2
1990's	0
2000's	4
2010's	7
2020's	2

BOARD RESOURCES



- 73.3% Access to Time
- 66.7% Money to Give, Active Participation in Communities, Access to Talent
- 20% Access to Resources
- 13.3% Access to Money

*Updated: 3.14.23